



Weekly Coronavirus Disease (COVID-19) Surveillance Report Friday, August 05, 2022

### **Report Contents**

The purpose of the COVID-19 Watch is to summarize the coronavirus surveillance in the City of Cleveland, Ohio. This summary report reflects the period starting from February 15, 2020 until July 30, 2022.

### Page 1: Key Findings

Pages 2-3: Overview & Summary

Pages 4-7: Case Demographics

Pages 8-9: Vaccine Demographics

Pages 10-11: Booster Demographics

Pages 12-13: Hospitalization Metrics

Page 14: Death Metrics

Pages 15-17: City vs County Trends

Page 18: Metadata

# If you have questions concerning the information in this report, email us at <a href="mailto:covidreport@clevelandohio.gov">covidreport@clevelandohio.gov</a>

Cleveland Department of Public Health 75 Erieview Plaza, Floor 3 Cleveland, Ohio 44114 Office: 216-420-7743 Fax: 216-664-6159

### What Matters Most

- 1. Cleveland COVID-19 cases increased during the week of July 24th with 812 new cases and a rate of 212 new cases per 100,000 residents. The true number of cases is likely much greater than is reported here, due to the fact that positive home tests are not being reported to the health department. If you test positive for COVID-19 using an at-home test kit, please report the result to the Cleveland Department of Public Health at 216-664-3747.
- 2. According to the Centers for Disease Control and Prevention (CDC), Cuyahoga County continues to have a COVID-19 Community Level of *high* as of July 29th. Consider mitigation measures such as masking in public or holding gatherings outdoors whenever possible in order the minimize community spread.
- 3. This past week, 153 residents received their first COVID-19 vaccine. Overall, 48.8% of Cleveland residents have completed a primary vaccination series (two doses of Moderna or Pfizer-BioNTech OR one dose of Johnson & Johnson) and 24.2% received their booster shot. Receiving all recommended doses of the vaccine ensures that you have the best protection against severe illness, hospitalization, and death. Adults ages 50 and older are eligible for a second booster dose.
- 4. CDPH is now offering COVID-19 vaccinations for children ages 6 months and up at both J. Glen and McCafferty Health Centers. Starting your child's vaccination series now can ensure they have the best protection against COVID-19 when they return to school in the fall. Appointment for adults and children can be made by calling 216-664-2222 or visiting gettheshot.coronavirus.gov.





Weekly Coronavirus Disease (COVID-19) Surveillance Report Friday, August 05, 2022

## **COVID-19 Summary**

MEASURE	TOTAL	CONFIRMED	PROBABLE
Cases	88,759	79,144	9,615
Deaths*	1,002	918	84
Hospitalizations	5,385	5,340	45

## **Weekly Summary**

MEASURE	TOTAL	CONFIRMED	PROBABLE
Cases	812	752	60
Hospitalizations	17	17	0

## Vaccine Summary\*\*

MEASURE	TOTAL
Boosted	93,002
Completed	185,814
Individuals vaccinated by CDPH	43,447
Total residents who received any dose	208,993

### **Cleveland Department of Public Health**

75 Erieview Plaza, Floor 3 Cleveland, Ohio 44114 Office: 216-420-7743 Fax: 216-664-6159 \*Final cause of death can take weeks to determine and so the number of deaths in the previous weeks are subject to change as more information is reported from ODH.

\*\*Vaccine data were exported from the DataOhio Portal on August 2, 2022. Vaccination summaries include vaccinations administered to Cleveland residents by any supplier. In CDPH data reporting, individuals are counted in every group of which they meet the criteria. For example, a Cleveland resident who has completed a primary series and received a booster will be included in the counts of each group. Please note, the criteria to have "Completed a Primary Series" differs for individuals who are moderately to severely immunocompromised.

\*\*\* Includes both Cleveland residents and non-residents.

Note: See page 18 for "Confirmed" and "Probable" case definitions.

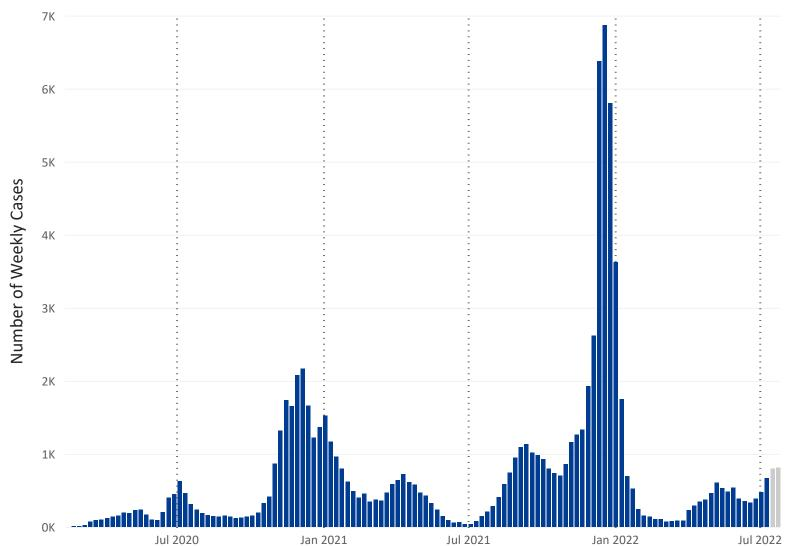




Weekly Coronavirus Disease (COVID-19) Surveillance Report Friday, August 05, 2022

## Total Cases by Specimen Collection Date as of July 30, 2022

Figure 1. City of Cleveland COVID-19 Total Cases by Reporting Week (Feb 15, 2020 - Jul 30, 2022) (based on 88,758 cases)



75 Erieview Plaza, Floor 3 Cleveland, Ohio 44114 Office: 216-420-7743 Fax: 216-664-6159

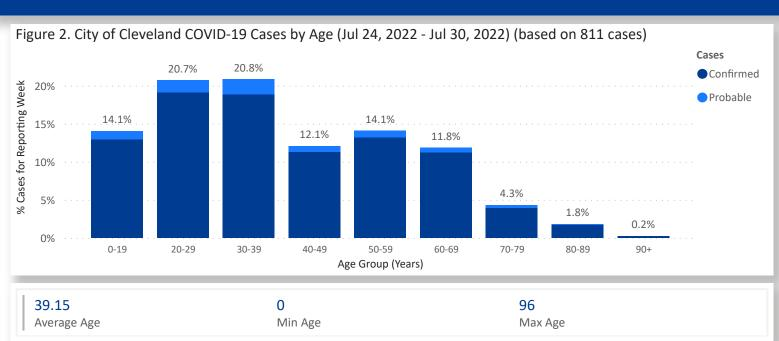
**Note:** If test date is unknown, the earliest known date associated with a case is used. One confirmed case reported before February 15 is not included in this graph. Ongoing data cleaning processes and delays in reporting will fluctuate the total number of cases from the previous weeks.

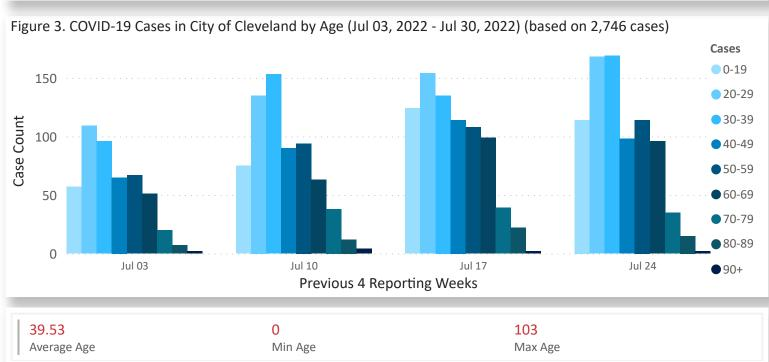




Weekly Coronavirus Disease (COVID-19) Surveillance Report Friday, August 05, 2022

## **Cases by Age Group**





Cleveland Department of Public Health 75 Erieview Plaza, Floor 3

Cleveland, Ohio 44114 Office: 216-420-7743 Fax: 216-664-6159 **Note:** Figure 2 does not include 1 case whose age is unknown. Figure 3 does not include 3 case whose age is unknown. See page 18 for "Confirmed" and "Probable" case definitions.





Weekly Coronavirus Disease (COVID-19) Surveillance Report Friday, August 05, 2022

## **Cases by Gender**

Figure 4. City of Cleveland COVID-19 Cases by Gender (Jul 24, 2022 - Jul 30, 2022) (based on 810 cases)

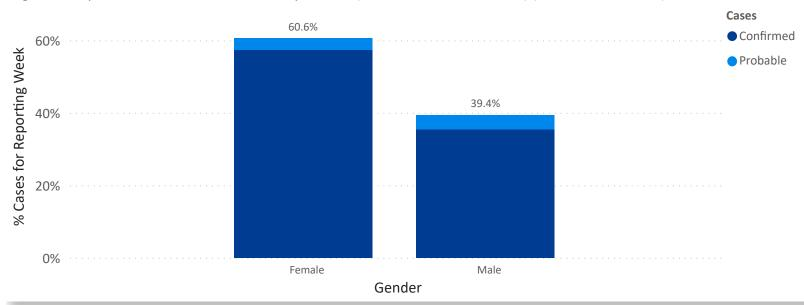
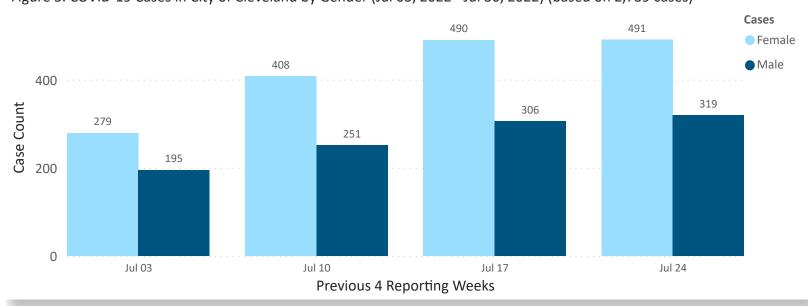


Figure 5. COVID-19 Cases in City of Cleveland by Gender (Jul 03, 2022 - Jul 30, 2022) (based on 2,739 cases)



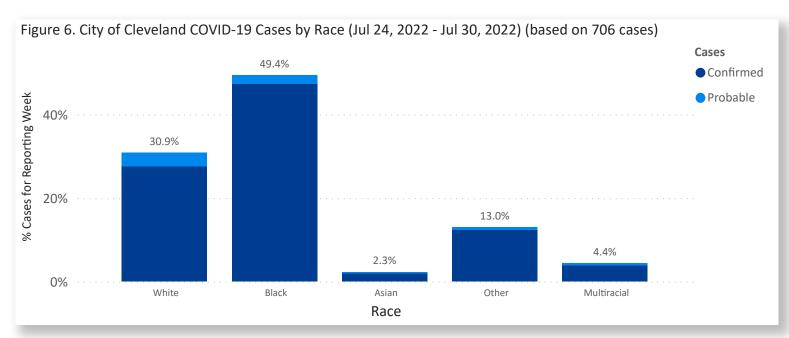
Cleveland, Ohio 44114 Office: 216-420-7743 Fax: 216-664-6159 Note: Figure 4 does not include 2 cases whose sex is unknown. Figure 5 does not include 10 cases whose sex is unknown.

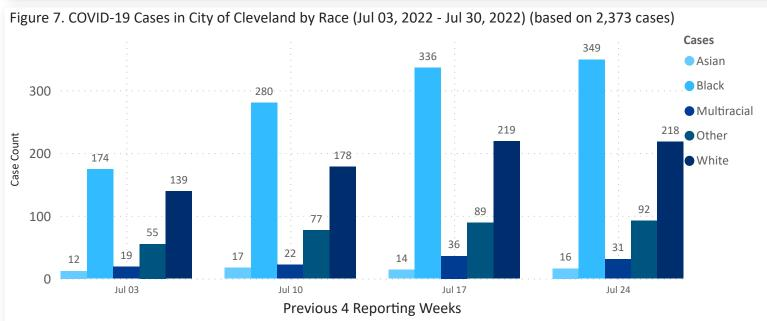




Weekly Coronavirus Disease (COVID-19) Surveillance Report Friday, August 05, 2022

## **Cases by Race**





**Cleveland Department of Public Health** 75 Erieview Plaza, Floor 3

Cleveland, Ohio 44114 Office: 216-420-7743 Fax: 216-664-6159 **Note:** <u>Figure 6</u> does not include 106 cases whose race is unknown. <u>Figure 7</u> does not include 376 cases whose races is unknown. American Indian/Alaska Native and Native Hawaiian/Pacific Islander are included under Other races.





Weekly Coronavirus Disease (COVID-19) Surveillance Report Friday, August 05, 2022

## **Cases by Ethnicity**

Figure 8. City of Cleveland COVID-19 Cases by Ethnicity (Jul 24, 2022 - Jul 30, 2022) (based on 812 cases)

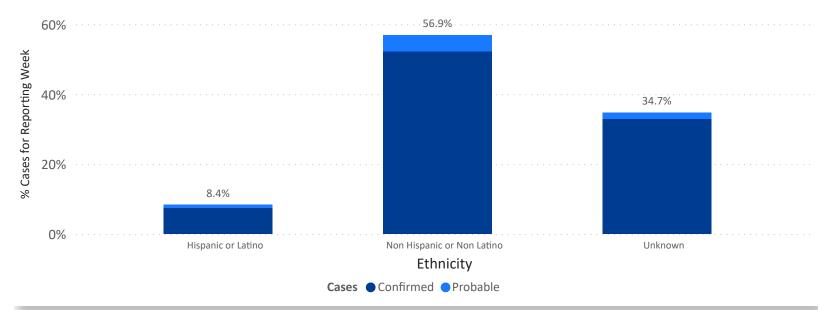
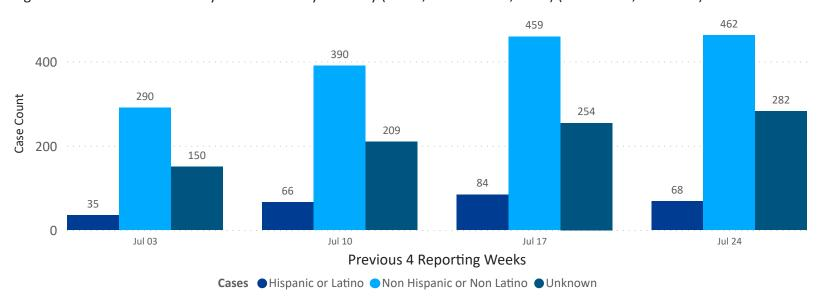


Figure 9. COVID-19 Cases in City of Cleveland by Ethnicity (Jul 03, 2022 - Jul 30, 2022) (based on 2,749 cases)



**Cleveland Department of Public Health** 

75 Erieview Plaza, Floor 3 Cleveland, Ohio 44114 Office: 216-420-7743 Fax: 216-664-6159

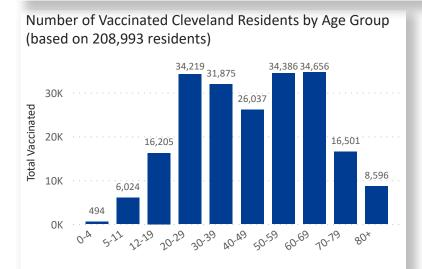




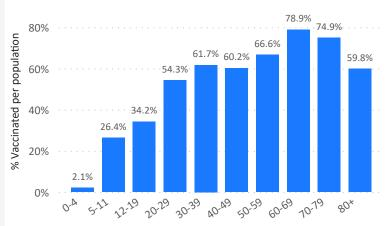
Weekly Coronavirus Disease (COVID-19) Surveillance Report Friday, August 05, 2022

# Demographics of Cleveland Residents who have received any dose of vaccine through July 30, 2022

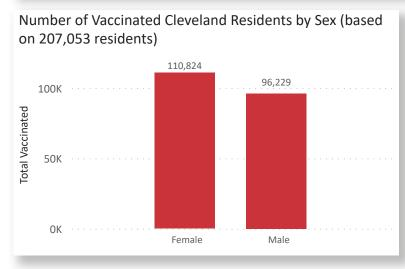
### **Age Groups**

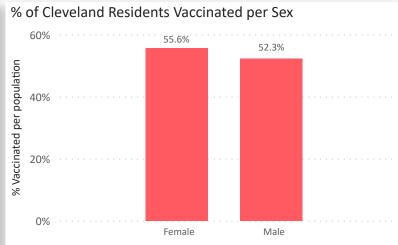


% of Cleveland Residents Vaccinated per Age Group



#### Sex





Cleveland Department of Public Health 75 Erieview Plaza, Floor 3 Cleveland, Ohio 44114 Office: 216-420-7743 Fax: 216-664-6159

The total Cleveland population of 383,331 along with the age, race, sex, and ethnicity data are estimates reported by the US Census Bureau 2019. There are no estimates for "Unknown" or "Other" sex and age groups, so percent of population cannot be calculated for these groups. Data for % Vaccinated out of total population graphs can be read, for example, "74.9 % of the 70-79 year old population in Cleveland have received at least one dose of the COVID-19 vaccine". Sex graph does not include 1,877 "unknown" and 63 "other".

These graphs represent Cleveland residents who received any dose of a COVID-19 vaccine.



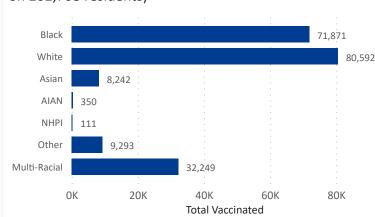


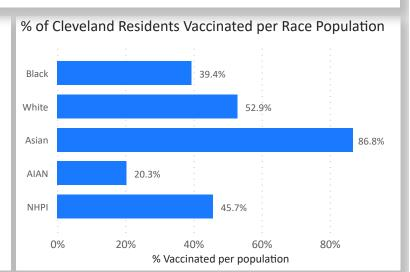
Weekly Coronavirus Disease (COVID-19) Surveillance Report Friday, August 05, 2022

# Demographics of Cleveland Residents who have received any dose of vaccine through July 30, 2022

#### Race

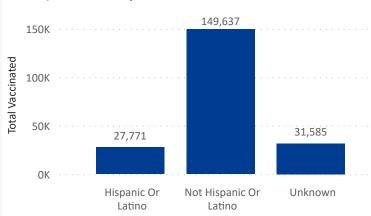
Number of Vaccinated Cleveland Residents by Race (based on 202,708 residents)

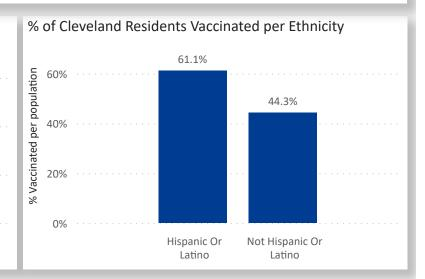




### **Ethnicity**







Cleveland Department of Public Health 75 Erieview Plaza, Floor 3 Cleveland, Ohio 44114 Office: 216-420-7743 Fax: 216-664-6159

The total Cleveland population of 383,331 along with the age, race, sex, and ethnicity data are estimates reported by the US Census Bureau 2019. There are no population estimates for "Unknown" and "Other" race and ethnicity categories, so % population cannot be calculated for these groups. AIAN = American Indian/Alaska Native; NHPI = Native Hawaiian/Pacific Islander. Other race does not includes two or more races. Race graph does not include 6,285 unknown race. These graphs represent Cleveland residents who received any dose of a COVID-19 vaccine.

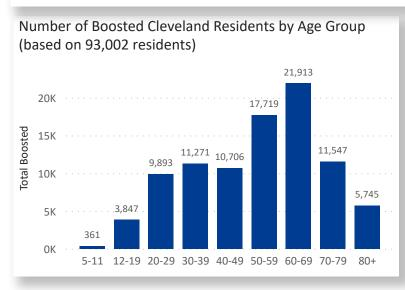


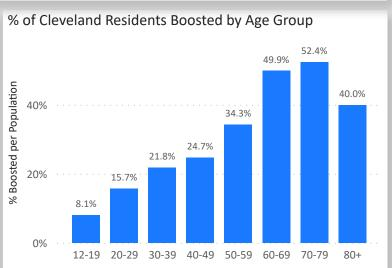


Weekly Coronavirus Disease (COVID-19) Surveillance Report Friday, August 05, 2022

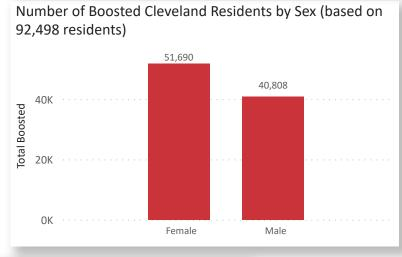
# Demographics of Cleveland Residents who received a booster dose through July 30, 2022

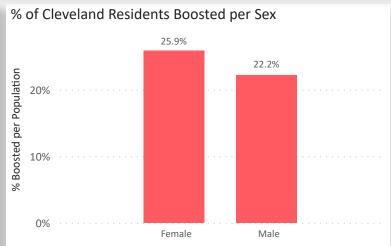
### **Age Groups**





#### Sex





### **Cleveland Department of Public Health**

75 Erieview Plaza, Floor 3 Cleveland, Ohio 44114 Office: 216-420-7743 Fax: 216-664-6159 The total Cleveland population of 383,331 along with the age, race, sex, and ethnicity data are estimates reported by the US Census Bureau 2019. There are no estimates for "Unknown" or "Other" sex and age groups, so percent of population cannot be calculated for these groups. Data for % boosted out of total population graphs can be read as, for example, "40.0% of the 80+ year old population in Cleveland have received their booster dose". Sex graph does not include 483 "Unknown" and 21 "Other". These graphs represent Cleveland residents who received a booster dose. Boosted % represents number of people who received their booster dose among the population of that group.



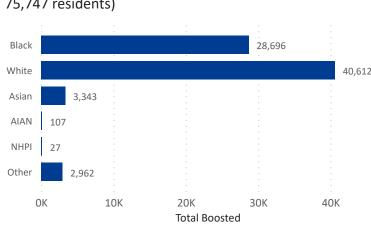


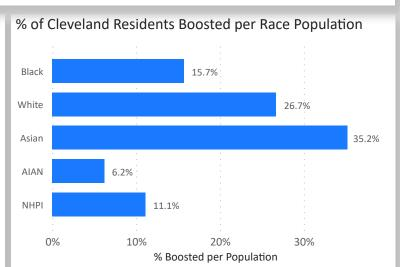
Weekly Coronavirus Disease (COVID-19) Surveillance Report Friday, August 05, 2022

## Demographics of Cleveland Residents who received a booster dose through July 30, 2022

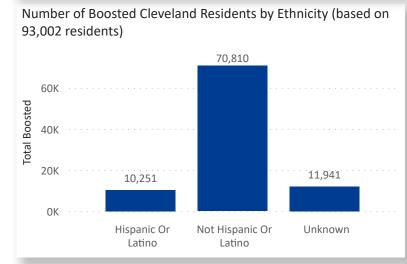
Race

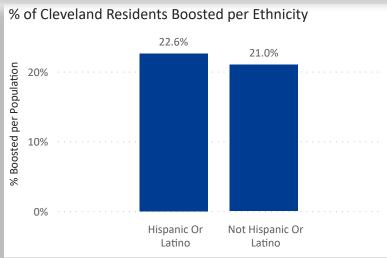
### Number of Boosted Cleveland Residents by Race (based on 75,747 residents) Black 28,696 White 40,612





### **Ethnicity**





**Cleveland Department of Public Health** 75 Erieview Plaza, Floor 3 Cleveland, Ohio 44114

Office: 216-420-7743 Fax: 216-664-6159

The total Cleveland population of 383,331 along with the age, race, sex, and ethnicity data are estimates reported by the US Census Bureau 2019. There are no population estimates for "Unknown" and "Other" race and ethnicity categories, so % population cannot be calculated for these groups. AIAN = American Indian/Alaska Native; NHPI = Native Hawaiian/Pacific Islander. Other race does not includes two or more races. Race graph does not include 15,505 multi-racial and 1,750 unknown

These graphs represent Cleveland residents who received a booster dose. Booster % represents number of people who received their booster dose among the population of that group.

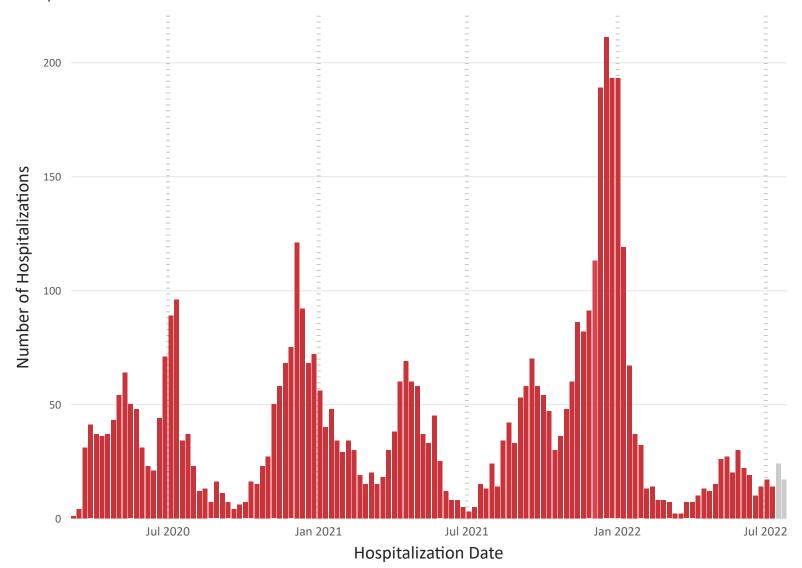




Weekly Coronavirus Disease (COVID-19) Surveillance Report Friday, August 05, 2022

## **Hospitalization by Admission Date**

Figure 10. City of Cleveland COVID-19 Hospitalizations by Reporting Week (Feb 15, 2020 - Jul 30, 2022) (based on 4,997 cases)



### **Cleveland Department of Public Health**

75 Erieview Plaza, Floor 3 Cleveland, Ohio 44114 Office: 216-420-7743 Fax: 216-664-6159

**Note:** Figure 10 does not include 387 cases for whom hospital admission date is unknown and 1 case with an admission date prior to February 15, 2020.

<sup>\*</sup> As of February 12, 2021, hospitalization counts are shown in the present report by hospital admission date. Prior to this date, they had been shown by test date.

<sup>\*</sup> Hospitalization data is preliminary and will be updated in subsequent weeks due to reporting delays.

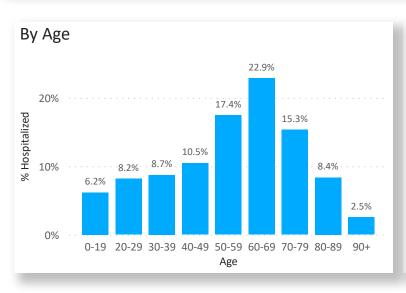


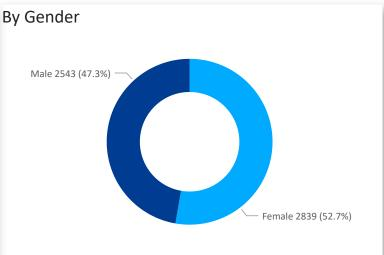


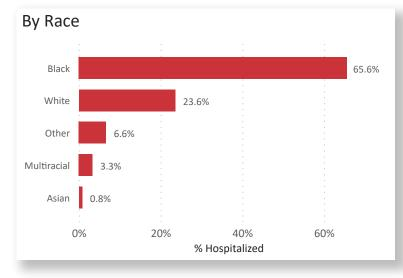
Weekly Coronavirus Disease (COVID-19) Surveillance Report Friday, August 05, 2022

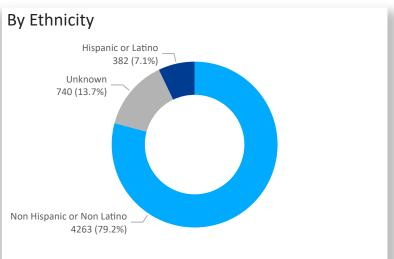
## **Total Hospitalizations**

Figure 11. City of Cleveland COVID-19 Hospitalizations by Demographics (Feb 15, 2020 - Jul 30, 2022) (based on 5,385 cases)









Cleveland, Ohio 44114 Office: 216-420-7743 Fax: 216-664-6159 By Race graph does not include 49 cases with unknown races.

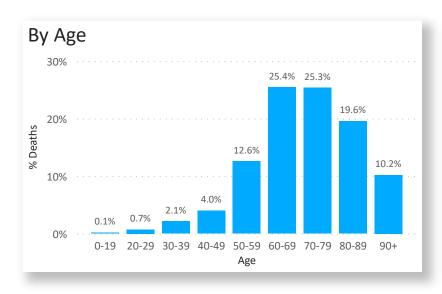


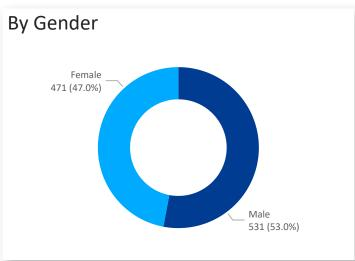


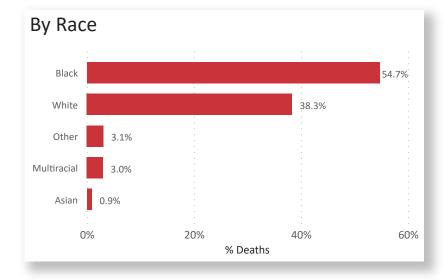
Weekly Coronavirus Disease (COVID-19) Surveillance Report Friday, August 05, 2022

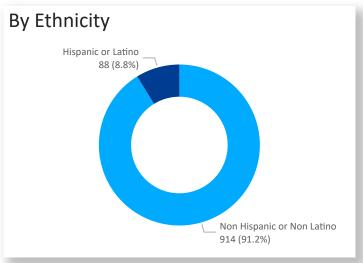
### **Total Deaths**

Figure 12. City of Cleveland COVID-19 Deaths by Demographics (Feb 15, 2020 - Jul 30, 2022) (based on 1,002 cases)









**Cleveland Department of Public Health** 75 Erieview Plaza, Floor 3

Cleveland, Ohio 44114 Office: 216-420-7743 Fax: 216-664-6159

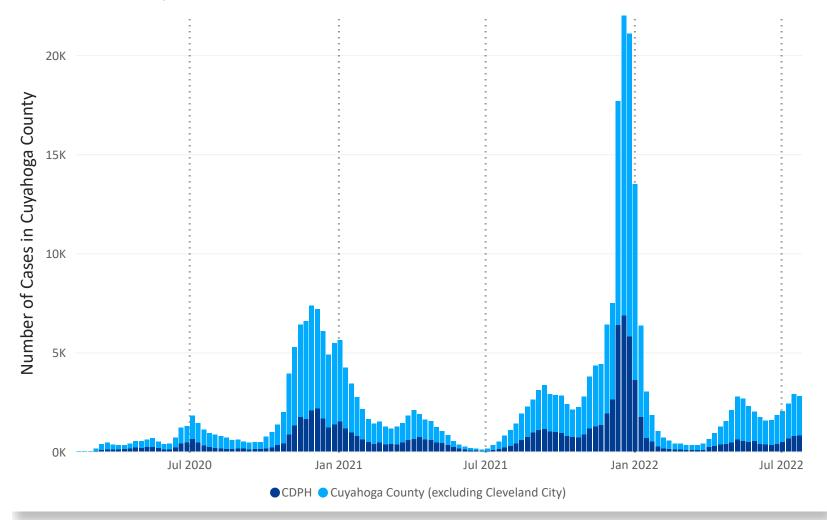




Weekly Coronavirus Disease (COVID-19) Surveillance Report Friday, August 05, 2022

## City vs. County Comparisons—Total Number of Cases

Figure 13. Comparison of Total Number of Cases Between the City of Cleveland & Cuyahoga Count, Reported Weekly (Feb 15, 2020 - Jul 30, 2022)



88,759

Total Case in Cleveland City

304,167

Total Cases in Cuyahoga County

22.6 %

of Cuyahoga County Cases in Cleveland City

Cleveland Department of Public Health 75 Erieview Plaza, Floor 3 Cleveland, Ohio 44114

Office: 216-420-7743 Fax: 216-664-6159 **Note**: According to the US Census Bureau, the City of Cleveland represents 31% of the Cuyahoga County population.

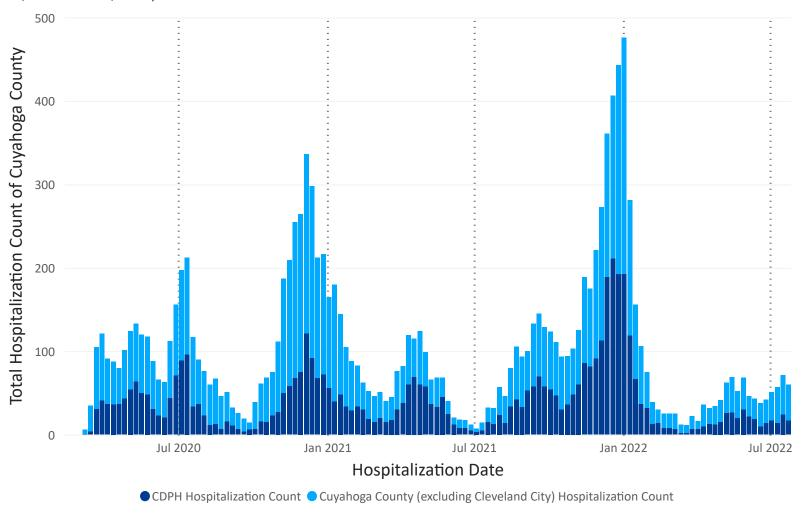




Weekly Coronavirus Disease (COVID-19) Surveillance Report Friday, August 05, 2022

## City vs. County Comparisons—Hospitalization Count

Figure 14. Comparison of Hospitalization Counts Between the City of Cleveland & Cuyahoga County, Reported Weekly (Feb 15, 2020 - Jul 30, 2022)



5,385

13,563

28.5%

Total Hospitalizations in Cleveland City Total Hospitalizati

Total Hospitalizations in Cuyahoga County of Cuyahoga County Hospitalizations in Cleveland City

Cleveland Department of Public Health
75 Erieview Plaza, Floor 3
Cleveland, Ohio 44114

Office: 216-420-7743 Fax: 216-664-6159

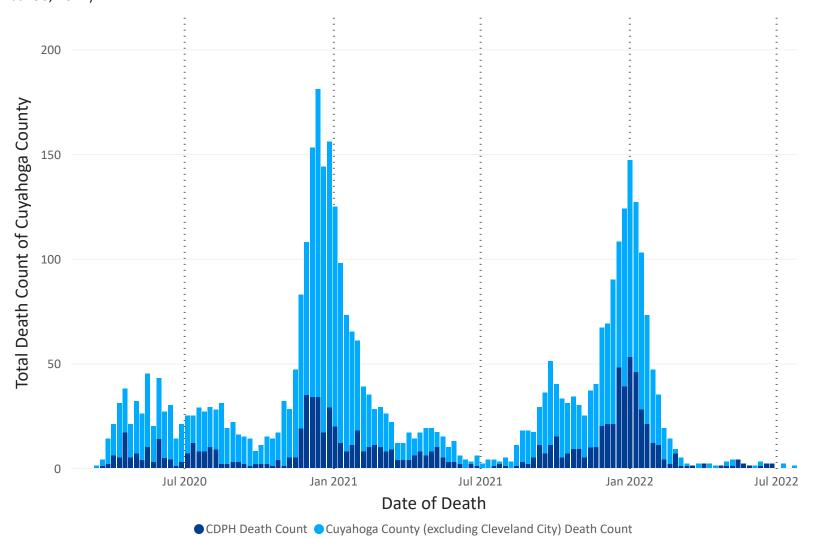




Weekly Coronavirus Disease (COVID-19) Surveillance Report Friday, August 05, 2022

## **City vs. County Comparisons—Deaths**

Figure 15. Comparison of Death Counts Between the City of Cleveland & Cuyahoga County, Reported Weekly (Feb 15, 2020 - Jul 30, 2022)



75 Erieview Plaza, Floor 3 Cleveland, Ohio 44114 Office: 216-420-7743 Fax: 216-664-6159



Weekly Coronavirus Disease (COVID-19) Surveillance Report Friday, August 05, 2022

### **Disclaimers**

The Cuyahoga County numbers are approximate and have been populated using the DataOhio Portal.

Case Definitions: Confirmed: Meets confirmatory laboratory evidence. NOTE: People with no symptoms and with a confirmatory positive test are reportable as confirmed cases. **Probable:** 1} Does not have a confirmatory positive test but meets symptom(s) criteria AND has had close contact with someone who has a confirmed case of SARS-CoV-2. 2} Has a positive antigen test AND was reported on or after 11/1/2020. (For reports received prior to 11/1/2020: Has a positive antigen test AND either meets symptom(s) criteria OR has had close contact with someone who has a confirmed case of SARS-CoV-2). 3}No confirmatory positive test for but SARS-CoV-2 is listed on the death certificate as a cause of death.

#### Metadata

This data report reflects the period starting from February 15, 2020 through July 30, 2022 for the City of Cleveland, Ohio.

Total Cases represent confirmed and probable cases.

Cleveland City data and Cuyahoga County data are compiled on August 2, 2022 using the DataOhio Portal.

Population and demographic data are from the US Census Bureau's 2020 estimates.

Data is preliminary and subject to change as more information is gained.

There may be a delay in reporting.

Data is reported by test date. If test date is unknown, date reported is used as a substitute for the test date. The number of cases can vary based on date used for analysis.

Primary Source: Cleveland Department of Public Health

Organization: Cleveland Department of Public Health

**Cleveland Department of Public Health** 75 Erieview Plaza, Floor 3

Cleveland, Ohio 44114 Office: 216-420-7743 Fax: 216-664-6159